

# **Stargaze®**

# Freestanding BubbleMassage™ Air Bath K-1959-GW

#### **Features**

- Bask<sup>™</sup> heated surface creates spa-like relaxation with soothing warmth on your back, shoulders, and neck.
- Three heat settings allow you to customize the surface temperature.
- 118 to 122 airjets release thousands of bubbles that surround, support, and massage the body.
- Variable-speed blower lets you adjust massage intensity to 12 levels.
- Freestanding design creates a striking focal point in your bathing area
- 17-inch depth offers a deep soaking experience.
- Sloped lumbar support on both ends.
- Textured bottom surface.
- Wide deck along one side simplifies installation and provides support for getting in and out of bath.
- Purge cycles remove residual water from air channels after use.
- Center drain.
- Fluted shroud.

### Material

Acrylic

## **Hydrotherapy**

BubbleMassage

#### Installation

Freestanding

## **Recommended Products/Accessories**

K-7265 Clearflo Bath Drain K-24916 Wireless Music Kit K-37385 rough-in cable drain, PVC, 45" cable K-37382 45" Rough-in Cable Bath Drain





### Codes/Standards

ASME A112.19.7/CSA B45.10 CSA B45.5/IAPMO Z124 ASTM E162 ASTM E662 UL 1795 CSA C22.2 No. 218.2 Greenguard UL 2818 - Gold

KOHLER® Plastic Baths and Receptors Lifetime Limited Warranty KOHLER® Hydrotherapy Components Five-Year Limited Warranty

See website for detailed warranty information.

#### Available Colors/Finishes

Color tiles intended for reference only.

Color	Code	Description
	0	White
	96	Riscuit

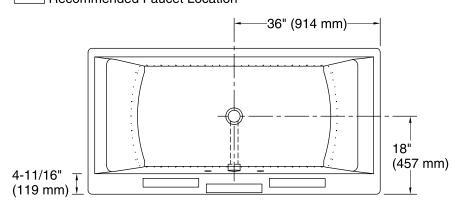


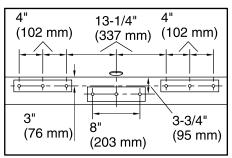


# **Stargaze®**

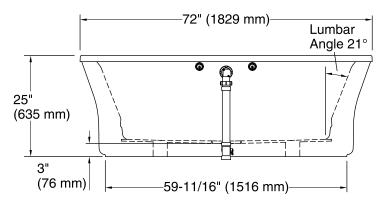
# Freestanding BubbleMassage™ Air Bath K-1959-GW

No change in measurements if connected with drain illustrated. (K-37386) ☐ Recommended Faucet Location





**Recommended Faucet Hole Location** 



## **Required Electrical Service**

One circuit required, protected with Class A Ground-Fault Circuit-Interrupter (GFCI) or Residual Current Device (RCD).

Heated Surface.

120 V, 15 A, 60 Hz

Blower:

#### **Technical Information**

All product dimensions are nominal. Freestanding Installation:

Drain location: Center

50-11/16" x 24-7/8" (1288 mm x 631 mm) Basin area, bottom:

69" x 28-7/8" (1753 mm x 734 mm) Basin area, top:

Weight: 165 lbs (74.8 kg)

Minimum floor load: 48.8 lbs/ft<sup>2</sup> (238.3 kg/m<sup>2</sup>)

Water depth: 17" (432 mm) Water capacity: 90 gal (340.7 L)

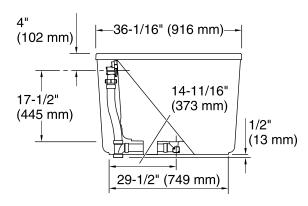
Template: Footprint, 1245665, not required, not

included

Electrical component Heated Surface: 120 V, 1.1 A, 50/60 Hz,

rating: 65 W

Blower: 120 V, 10 A, 60 Hz



#### **Notes**

Measure your actual product for rough-in details. Install this product according to the installation instructions.

The hot water supply should be 70% of the capacity of the bath or greater. Installations will vary.

Provide one grounded electrical outlet within 24" (610 mm) of each component.

If installing a rim-mount faucet, make sure there is no interference above or below the deck before drilling any holes.

